

Date of Submission: 8th November 2019

To

The Secretary

Listing Department

BSE Limited

Department of Corporate Services

Phiroze Jeejeebhoy Towers,

Dalal Street, Mumbai - 400 001

Scrip Code - 539551

To

The Secretary

Listing Department

National Stock Exchange of India Limited

Exchange Plaza, Bandra Kurla Complex

Mumbai - 400 050

Stock Code- NH

Dear Sir/Madam,

Sub: Investor Presentation for the Second Quarter and Half year ended 30th September 2019

With reference to the subject, please find enclosed Investor Presentation for the Second Quarter and Half year ended 30th September 2019

Kindly take the above information on record.

Yours faithfully.

For NARAYANA HRUDAYALAYA LIMITED

Sridhar S

guidhar)

Group Company Secretary, Legal and Compliance Officer





Investor Presentation

November 2019



Important Disclosure

No representation or warranty, express or implied is made as to, and no reliance should be placed on, the fairness, accuracy, completeness or correctness of such information or opinions contained herein. The information contained in this presentation is only current as of its date. Certain statements made in this presentation may not be based on historical information or facts and may be "forward looking statements", including those relating to the Company's general business plans and strategy, its future financial condition and growth prospects, and future developments in its industry and its competitive and regulatory environment.

Actual results may differ materially from these forward-looking statements due to a number of factors, including future changes or developments in the Company's business, its competitive environment and political, economic, legal and social conditions in India.

This communication is for general information purpose only, without regard to specific objectives, financial situations and needs of any particular person. This presentation does not constitute an offer or invitation to purchase or subscribe for any shares in the Company and neither any part of it shall form the basis of or be relied upon in connection with any contract or commitment whatsoever. The Company may alter, modify or otherwise change in any manner the content of this presentation, without obligation to notify any person of such revision or changes. This presentation can not be copied and/or disseminated in any manner.



NH at a Glance

As on 30th September 2019



50	Healthcare Facilities	Operational beds
21	Owned / Operated Hospitals ⁽¹⁾	5,334 Beds
2	Managed Hospitals ⁽²⁾	498 Beds
7	Heart Centres	371 Beds
19	Primary Healthcare Facilities ⁽³⁾	10 Beds
1	Hospital in Cayman Islands	110 Beds



7,162	Capacity Beds
6,323	Operational Beds
3.0 mn ⁽⁴⁾	Average Effective Capital Cost per Operational Bed



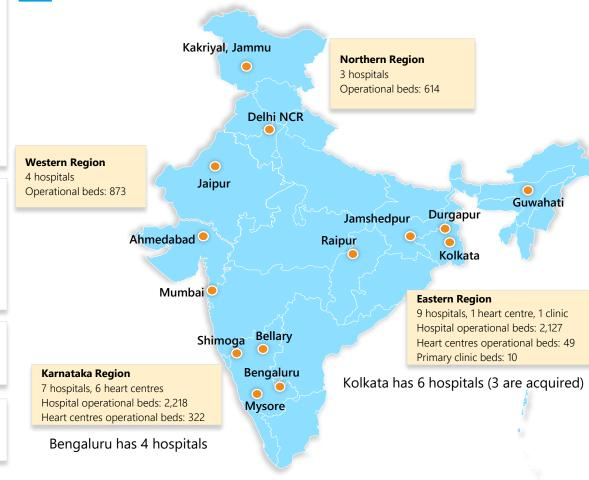
30+ Specialities



17,300

Full-time Employees and Associates including 3,725 doctors

NH's footprint in India



4

⁽¹⁾ NH owns the P&L responsibility

⁽²⁾ NH manages 3rd party hospitals for Management Fees

⁽³⁾ Includes clinics, information centres, etc

⁽⁴⁾ Based on (Gross Block for Fixed Assets (adjusted for non-cash government grant impact, non-cash financial lease for Dharamshila unit and right to use asset per IND AS 116)+ Capital Work in Progress (CWIP)) / Number of operational beds as of September 30th 2019 but excluding Managed Hospitals and Cayman facility



Key Highlights – Q2 FY20....(1/2)



Clinical & Operational

- Narayana Multispeciality Hospital, Jaipur successfully performed cardiac surgery on a 2-year old child suffering from multiple congenital heart defects. VSD (hole in the heart) coupled with situs inversus (congenital condition in which major visceral organs are reversed from their normal positions) made this surgery guite complex and rare
- SRCC Children's Hospital, Mumbai completed 1,000 paediatric cardiac surgeries since its inception strengthening facility's position as a top-notch medical destination for paediatric treatment
- Narayana Multispecialty Hospital, Ahmedabad performed minimally invasive Transcatheter Mitral Valve Replacement
 Mitral Valve in Valve Procedure (TMVR-Mitral VIV) eliminating the need for conventional open-heart surgery
- In a rare case, gastrointestinal tumour which accounts for less than 1% of all tumour cases was removed at Narayana Superspeciality Hospital, Guwahati
- Sahyadri Narayana Multispecialty Hospital, Shimoga successfully treated a patient suffering from Osteochondritis dissecans, a rare bone-joint disorder, this is the first such case performed in central Karnataka



- Consolidated operating revenues of INR 8,223 mn in Q2 FY20, an increase of 15.6% YoY
- Consolidated EBITDA of INR 1,281⁽¹⁾ mn in Q2 FY20, reflecting a YoY growth of 68.3% i.e. an EBITDA margin of 15.6%
- Consolidated net debt of INR 6,778 mn as on 30th September 2019, reflecting net debt to equity ratio of 0.61 (Out of which, debt worth US\$ 51.2 mn is foreign currency denominated)



Key Highlights – Q2 FY20(2/2)



Digital Initiatives

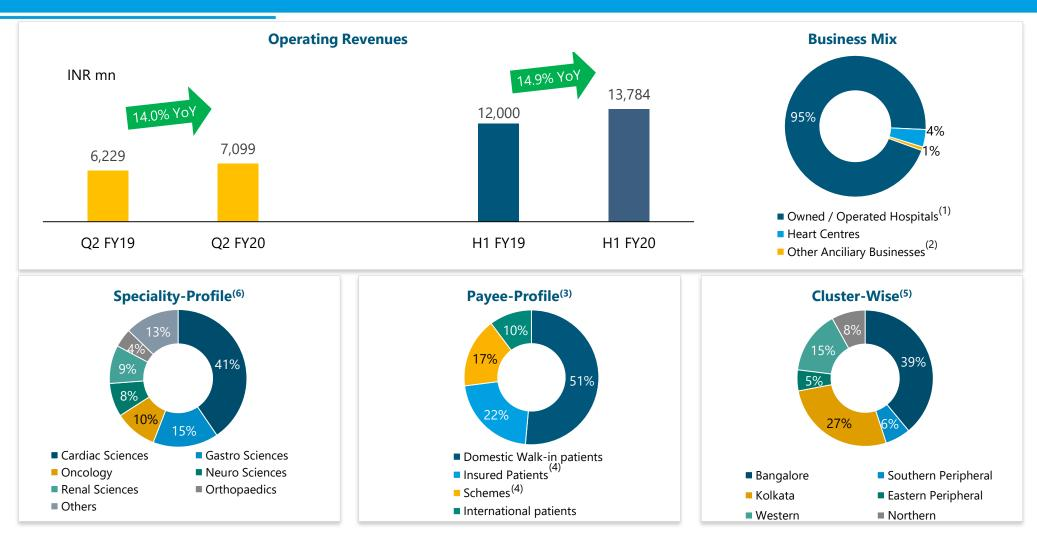
- Radiology Information System (RIS), Customer Relationship Management (CRM), Appointment Management System,
 Claims Management, Personnel File Management and Learning Management System (LMS) rolled out across NH
- Network transformation completed and solution for monitoring application and infrastructure performance across the group achieved
- In-house developed Athma Hospital Information System (HIS) has gone live in our Raipur facility along with Attune Laboratory Information System.
 - This new HIS is slated for rollout across all NH facilities starting Dec'19; Multiple upgrades and new modules planned in the upcoming quarters
- Embarked on the process to get certified for ISO 27001 (Information Security Standard)



- Health City, Bengaluru is availing up to 95% of its load capacity through alternate energy sourced from captive energy model and is saving up to INR 33 mn on annual basis
- Power factor correction has been performed in Gurugram facility and is expected to save INR 2.2 mn every year in energy costs
- Energy efficiency improvement projects are underway across the network which are expected to deliver INR 20 mn
 worth of power savings per annuum
- Under Udayer Pathey scholarship program aimed at helping medical students from economically backward sections in West Bengal, NH awarded scholarships to 31 students in September 2019



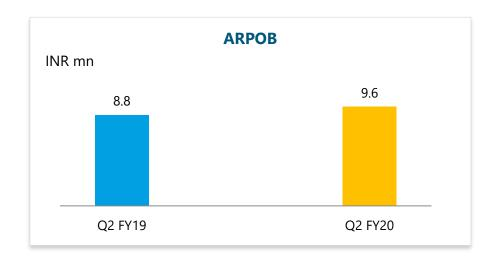
Revenue Mix – India Business (Q2 FY20)

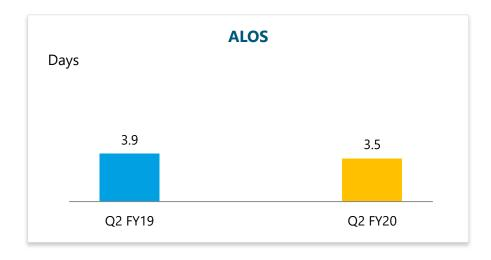


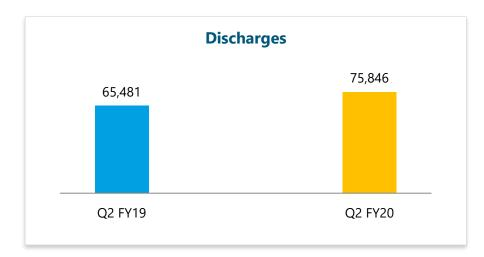
- (1) NH owns the P&L responsibility
- (2) Includes managed hospitals, clinics, learning and development, teleradiology, etc
- (3) As percentage of IP and OP revenue, excludes Jammu VGF, clinics, other ancillary business
- (4) Insured Patients include Insurance-covered patients, corporate patients (including public sector undertakings); Schemes include CGHS, ESIS, other state government schemes
- (5) Calculated on operating revenue of owned / operated hospitals
- (6) Calculated on IP revenue; 6 core specialities (cardiac sciences, renal sciences, oncology, neurosciences, gastroenterology and orthopaedics) account for~87% of IP revenue in Q2 FY20, excludes clinics data, Jarminu VGF

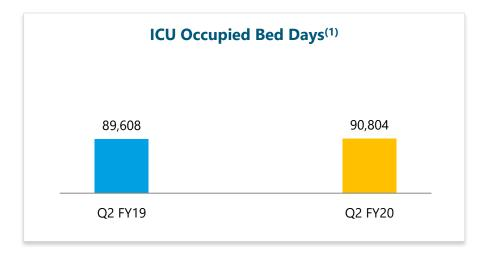
Operational Review – India Business

Excludes Managed Hospitals



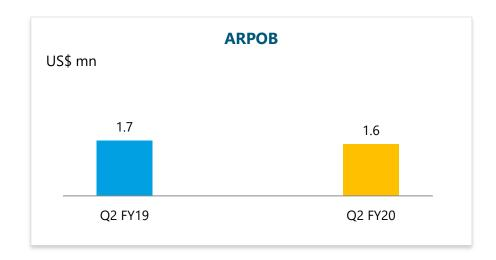


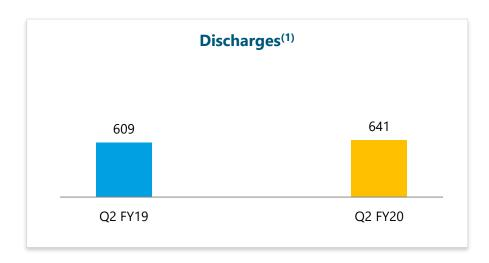


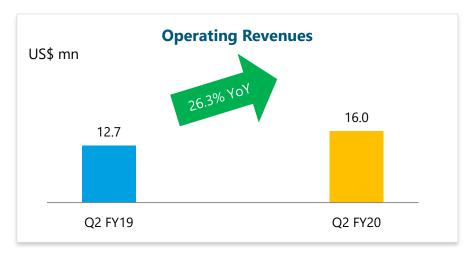


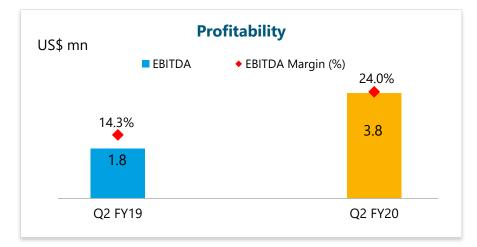


NH Narayana Health Operational Review – HCCI



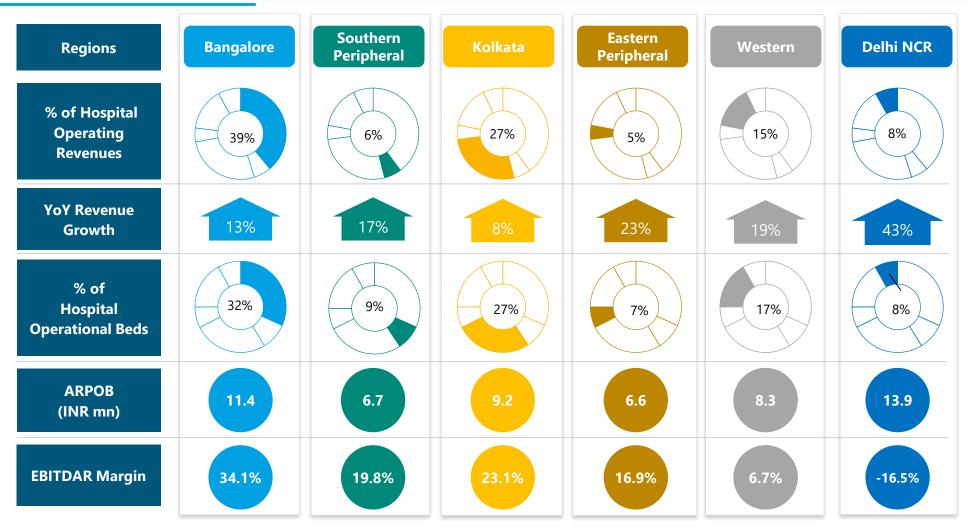






Regional Split – India Business (Q2 FY20)

This considers owned/operated hospitals in India (excl. Jammu)



Bangalore - NICS, MSMC, HSR, Whitefield Southern Peripheral - Mysore, Shimoga Kolkata - RTIICS, Barasat, NMH & NSH (Howrah), RNN, NSC Eastern Peripheral - Jamshedpur, Guwahati Western - Mumbai, Ahmedabad, Jaipur, Raipur Delhi NCR - Guruqram, New Delhi

Maturity Profile – India Business (Q2 FY20)

This considers owned/operated hospitals in India (excl. Jammu)

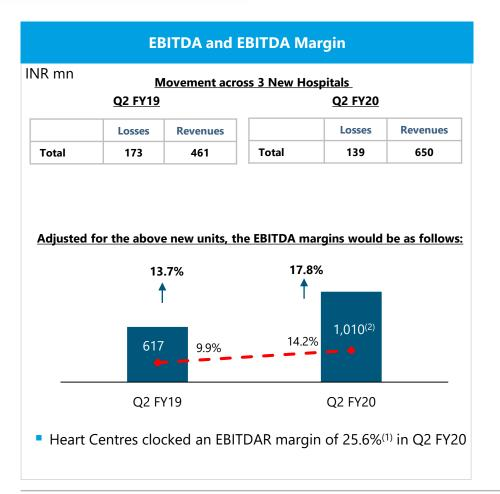
Maturity	Hospitals (Exc. Managed Hospitals & Jammu)	Hospital Operating Revenues	% of Hospital Operational Beds	Key Performance Indicators
Existing	17	% of Total YoY Growth 90% 13%	89%	ARPOB (INR mn) Discharges ⁽²⁾ EBITDAR Margin ⁽¹⁾ 9.4 61,890 26.0%
New	3	10%	11%	7,947 -20.2%

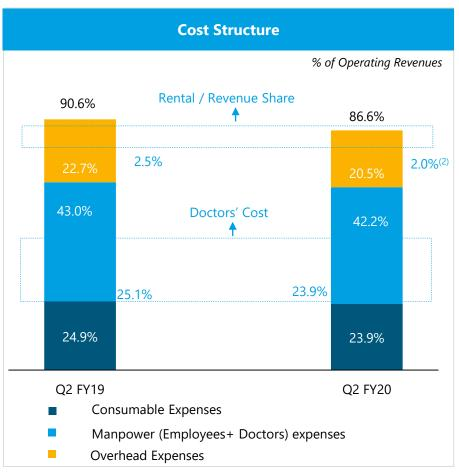
New: Mumbai, Delhi and Gurugram

- (1) EBITDA before rental/revenue share and before allocation of any corporate expenses
- (2) ALOS of matured set is 3.7 days and new units is 2.4 days



Profitability Snapshot – India Business





Categories have been calculated as

Consumable Expenses = Purchase of medical consumables, drugs and surgical equipment net of changes in inventories of medical consumables, drugs and surgical equipment; Manpower (Employees and Doctors) expenses = Employee benefits + Professional fees to doctors;

Overhead expenses = all other expenses

⁽¹⁾ EBITDA before rental/revenue share and before allocation of any corporate expenses

⁽²⁾ As per the new accounting treatment for leases per IND AS 116 effective 1st April which resulted in INR 80.6 mn decrease in rental expenses on a like-to-like basis (pre IND AS 116).



Consolidated Financial Performance

Figures in INR mn, unless stated otherwise

Profit and Loss Statement(1,3)

Particulars (INR mn)	Q2 FY20	H1 FY20		
Total Operating Revenue	8,223	15,997		
Consumption	1,915	3,818		
Doctors Expenses	1,837	3,599		
Employee (Excluding Doctors) Expenses	1,554	3,000		
Other Admin Expenses	1,701	3,335		
Total Expenses	7,006	13,752		
Other Income	64	112		
EBITDA	1,281	2,357		
Depreciation and Amortization	429	843		
Finance Costs	217	439		
Share of loss of equity accounted investees	13	20		
РВТ	622	1,055		
Tax Expense	168	298		
PAT	454	756		
Total Comprehensive Income	475	718		

Key Balance Sheet Items(1)

Particulars	30 th September 2019
Shareholder Equity	11,108
Total Debt	7,376
Lease Liability	1,990
Net Block + CWIP	17,217 ⁽²⁾
Goodwill	660
Right to Use Assets	1,955
Net Receivables	3,040
Current Investment (Mutual Fund)	768
Cash and Bank Balance	597

As on September 30th, 2019, the consolidated net debt (Total Debt less Cash and Bank Balance) was Rs 6,778 mn, representing a net debt to equity ratio of 0.61 (Out of which, debt worth US\$ 51.2 mn is foreign currency denominated)

⁽¹⁾ Figures might not equal the reported numbers due to rounding off

⁽²⁾ Net Block includes non-cash government grant impact of Rs 1,246 mn and non-cash financial lease impact of Rs 994 mn

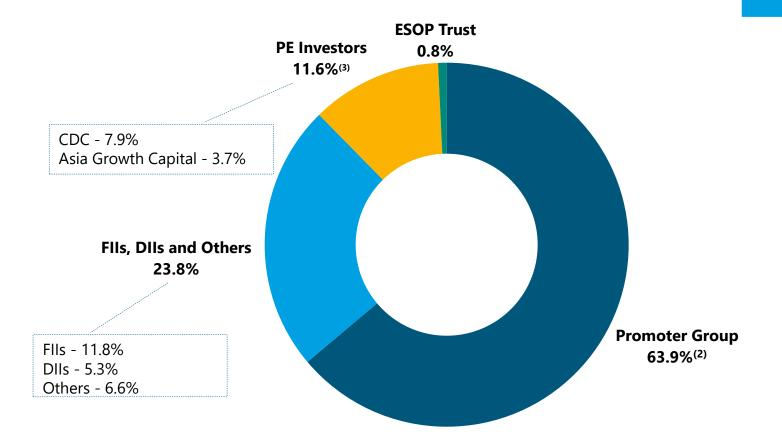
⁽³⁾ As per the new accounting treatment for leases per IND AS 116 effective 1st April which resulted in INR 79 mn increase in depreciation, INR 45 mn increase in finance cost for Q2 FY 20 resulting in decrease of INR 25.4 mn in PAT and INR 148 mn increase in depreciation, INR 86 mn increase in finance cost for H1 FY 20 resulting in decrease of INR 45.4 mn in PAT on a like-to-like basis (pre IND AS 116)

Shareholding Pattern



Total Number of Shares

204,360,804



⁽¹⁾ Percentages might not add up to 100% due to rounding off

⁽²⁾ Includes 2.8% held by NHAPL (Narayana Health Academy Private Limited)

⁽³⁾ PE investors have been shareholders prior to the IPO